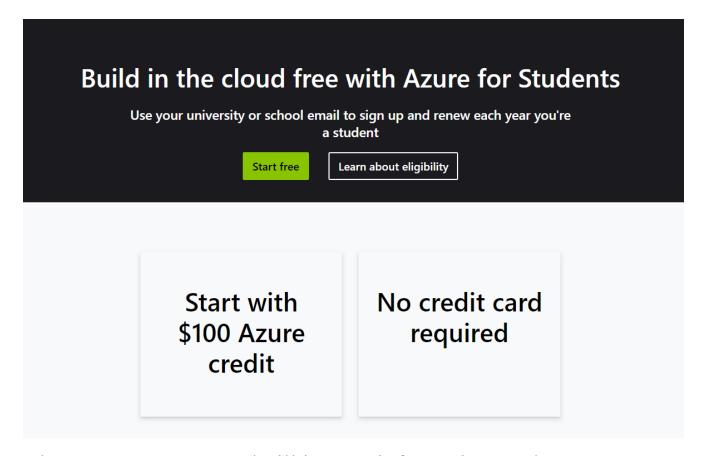
Installing Project Professional

Copy and paste this link into your Microsoft Edge browser

https://azure.microsoft.com/en-us/free/students



Choose "Start Free" and Fill in your information on the next screen

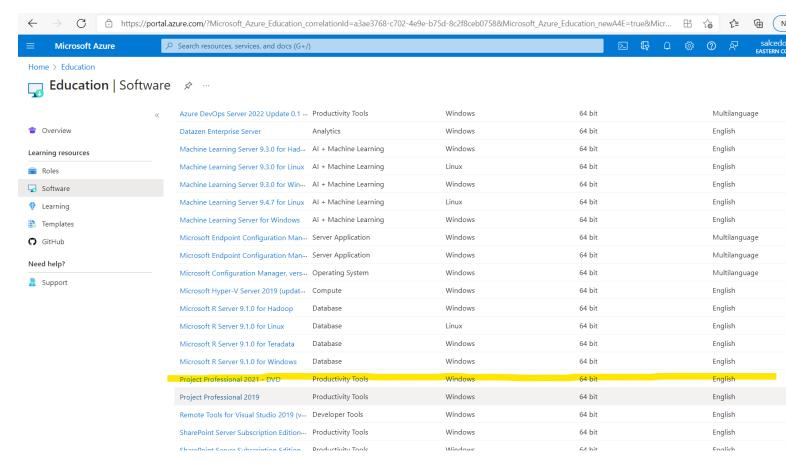
Once you have verified student status. Go to this webpage again, and you should see all the software available for download.

https://portal.azure.com/#view/Microsoft_Azure_Education/EducationMenuBlade/~/software

Put your azure portal location somewhere easily accessible

Installing Microsoft project

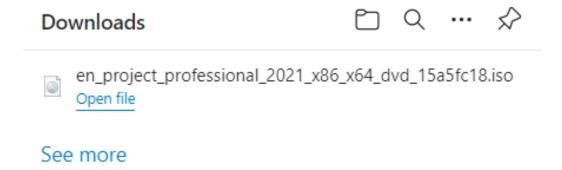
From the above link, scroll down to here



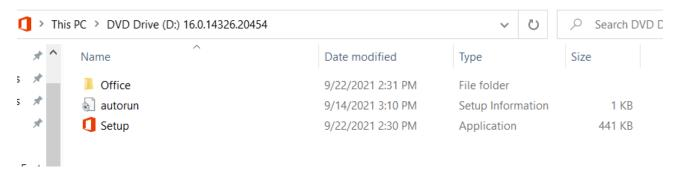
Click on the blue colored text, and then click download.

**Be patient, it is a large file and may take some time. **

Once it is done downloading, click on the iso file to open it.



Click on the orange box where it says "setup"



This will now be downloading.

